

zoellerpumps.com

WW4 **Effluent Filter**



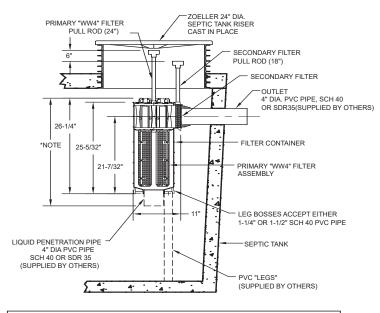
Protects drainfield components by screening effluent in residential or commercial applications with flows up to 4,000 GPD per filter

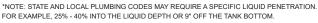


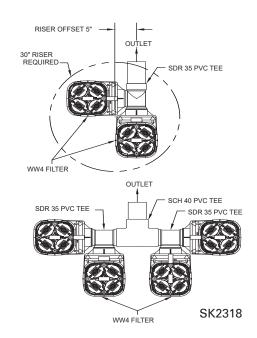
WW4 Effluent Filter

Features

- Rated for 4,000 gpd
- Can be clustered together for higher flow applications
- 528 linear feet of 1/16" filtration
- Attaches to 4" SCH 40 or SDR 35 PVC outlet pipe
- Easy to install and maintain in new or existing septic tanks
- Integral bypass protection screen
- Lifetime warranty
- Alarms and filter socks available







Part Number	Description
5000-0007	WW4 effluent filter
5000-0010	1/32" filter sock for WW4
153240	Primary filter cartridge assembly
153241	Secondary screen
91104-0001	A-Pak® Outdoor/115V/1Ph/15ft float
5090-0014	Alarm bracket assembly